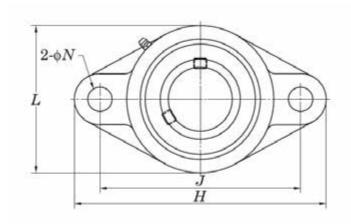
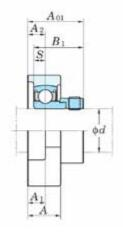
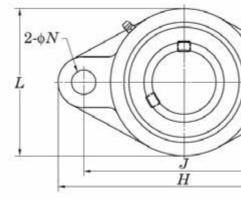




## LF200 Series







	Dimensions											Dimensions														
Housing Number	н с		А				N		A1		A2		S		AO		В		A01		B1		Bolt Size			
	mm	inch	mm	inch	mm	inch	mm	inch	mm	inch	mm	inch	mm	inch	mm	inch	mm	inch	mm	inch	mm	inch	mm	inch	mm	inch
LF203	81	3 3/16	52	2 1/16	18	23/32	63.5	2 1/2	8	5/16	9.5	3/8	9.5	3/8	6	21/89	25.2	1	22	0.866	32	1 1/4	28.5	1.122	M6	1/4
LF204	90	3 17/32	60	2 3/8	20	25/32	71.5	2 13/16	10	25/64	11	7/16	11	7/16	7	8/29	29	1 5/32	25	0.984	33.5	1 5/16	29.5	1.161	M8	5/16
LF205	95	3 3/4	64	2 17/32	20	25/32	76	2 63/64	10	25/64	11	7/16	11	7/16	7.5	18/61	30.5	1 3/16	27	1.063	34	1 11/32	30.5	1.201	M8	5/16
LF206	113	4 7/16	76	3	22.5	7/8	90.5	3 9/16	12	15/32	12	15/32	12	15/32	8	23/73	34	1 11/32	30	1.181	37.9	1 1/2	33.9	1.335	M10	3/8
LF207	122	4 13/16	89	3 1/2	24	15/16	100	3 15/16	12	15/32	13	1/2	13	33/64	8.5	1/3	36 1/2	1 7/16	32	1.26	41	1 5/8	36.5	1.437	M10	3/8

**BOOK 7: PREMIUM BEARINGS** 

## Bearing Housings

## LF200 Series



